

### NIGHTINGALE PARTNERS

presented to



May 27<sup>th</sup>, 2021



## Speaker Bio



### **JOHN GORMAN**

#### **Chairman and Founder**

Founder and Chairman of Gorman Health Group and former Clinton appointee to the Health Care Financing Administration (now CMS). Board member at Health Alliance Plan in Detroit, MI and advisor for Premier Health. Serial health care entrepreneur with 12+ successful ventures and exits. Active investor and innovator.











### Table of Contents

ı. Data Sources

- II. Supporting Evidence
- III. The Five Steps of Successful SDOD Interventions



### Insurance Data Sources

Data sources for SDOH are abundant and distributed across numerous stake holders. When combined, these sources can create a comprehensive view of a population or individual's medical, behavioral, socioeconomic and psychosocial profile.

Data Source	Data Type		Pros	Cons	
<b>Internal</b> Health Plan	<ul> <li>Claims</li> <li>Health Risk Assessments (HRA)</li> <li>Electronic Health Record (EHR)</li> </ul>	<ul> <li>Behavioral health screening</li> <li>Annual wellness visits</li> <li>Member service calls</li> <li>Employees</li> </ul>	Ability to gather point of care information or infer from other data sources	<ul> <li>Lack of standard collection method across industry</li> <li>Limited out of network data</li> </ul>	
<b>External</b> Provider/Health System	<ul><li> Z-Codes</li><li> School Health Centers</li></ul>	• Employees	Identifies persons with potential health hazards related to socioeconomic and psychosocial circumstances	<ul> <li>Structure of data is not comprehensive and not widely adopted</li> <li>Prevalent inaccuracies and differences in collection method</li> </ul>	
<b>External</b> Private	Data Vendors	<ul> <li>Community Based Organizations (CBOs)</li> </ul>	<ul> <li>Well organized and collated (vendors)</li> <li>Variety of non-medical data points</li> </ul>	<ul> <li>Costly to acquire and access (vendors)</li> <li>Interoperability between CBOs and between CBOs and plans/providers</li> </ul>	
<b>External</b> Public	<ul><li>Community Health     Assessments (CHA)</li><li>Public health</li></ul>	• Government (CDC, HHS, BLS, etc.)	Contains information such as geo-zone, housing, education, employment, and transportation.	<ul> <li>Rarely reported at the individual level</li> <li>Dated data collection and methods</li> </ul>	
<b>External</b> Direct from Consumer	<ul><li>Surveys</li><li>Patient Reported</li><li>Outcomes (PROs)</li></ul>	<ul><li>Social Media</li><li>Biometrics</li><li>Consumer activity</li></ul>	<ul> <li>Real-time and current data points</li> <li>Best source of psychosocial data</li> </ul>	Prevalent self-reporting bias	



## Evidence for Improved Outcomes

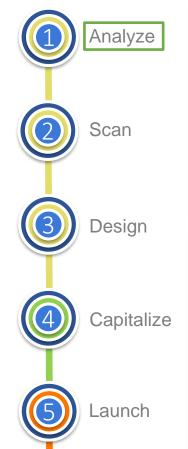
NP uses evidence-based or evidence-informed interventions. To this end, we are constantly adding to our library of research to stay equipped with the latest in social-healthcare integration.

Researchers and Publication	Year	Туре	Method	Results	Link to Study	
Feinberg, Passaretti, Coolbaugh, Lee, & Hess NEJM Catalyst	2018	Medically Tailored Meals	In 2016, Geisinger Health System sought to combat diabetes in Pennsylvania. Their partner, Fresh Food Farmacy, delivered 175,000 meals and provided each patient with 15 hours of nutrition education.	Over 18 months, Geisinger recorded a >40% decrease risk of and an 80% reduction in cost for patients, from an average of \$240,000 pmpy to \$48,000 pmpy.		80% MedEx Savings
Pruitt, Emechebe, Quast, Taylor, & Bryant Population Health Management	2018	Peer Support	A national Medicaid and Medicare Advantage health plan coordinated social supports for their members through an internal peer-based call center.	Members with their social needs met experienced a \$2,443 PMPY savings in health care expense.	The state of the s	\$2,443 PMPY Savings
Nichols & Taylor Health Affairs	2018	NEMT	Applied the Vickney-Clarke-Groves mechanism to evaluate the economic value of addressing transportation.	Researchers found \$4B in annual savings with traditional NEMT in Medicaid and an incremental \$537M in annual savings when scaled nationally.	The second secon	\$4B Medicaid Savings
Christiansen & Morning University of Nevada, Nevada Health & Human Services Report	2017	CHW	Researchers evaluated a community health worker (CHW) operated by a managed care organization for a Medicaid super-user population in Las Vegas, NV between 2015 and 2017 using a pre-/post-intervention evaluation.	Researchers found a 1.8:1 overall ROI on the adoption of a CHW program resulting in an average 8% overall cost.		1.8x ROI
National Institute of Diabetes and Digestive and Kidney Diseases	2002	Behavioral Health	The NIDDKD studies the impact of lifestyle changes and medication adherence on preventing type 2 diabetes.	Researchers found lifestyle changes reduced participant risk of developing Type 2 diabetes by 58% and medication by 31%.	NIH	58% Reduced Risk

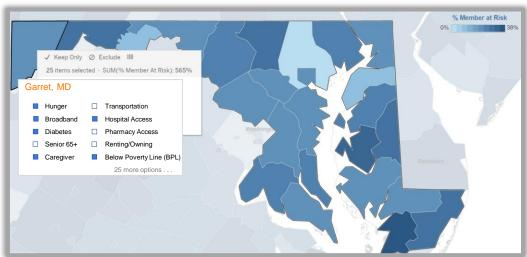


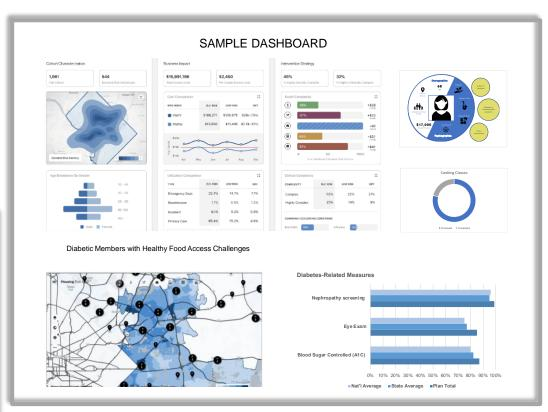
# Identifying Areas of Greatest Need

Partnering with analytics providers to analyze payer and provider health records in combination of existing publicly available data allows for the precise identification of social need from the county, ZIP code, and individual level.









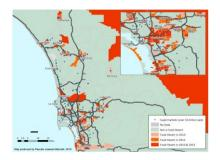


## Illustrative Social System Assessment

Since the delivery system is an integral part of the design process, NP assesses the network of community-based resources to identify high-potential programs that can be scaled to meet the increased demand of the targeted interventions.



#### **HEALTHY FOOD ACCESS**



- 2 food pantries within 20 radius of members with diabetes
- 200 food pantries in San Diego County
- 28% of Farmers' Markets accept EBT

#### **TRANSPORTATION**

- 1 volunteer transportation program
- 4 active transportation vendors
- Some limitations to medically needed transport
- Minimum 2-day advanced scheduling required



#### HOUSING / SHELTER

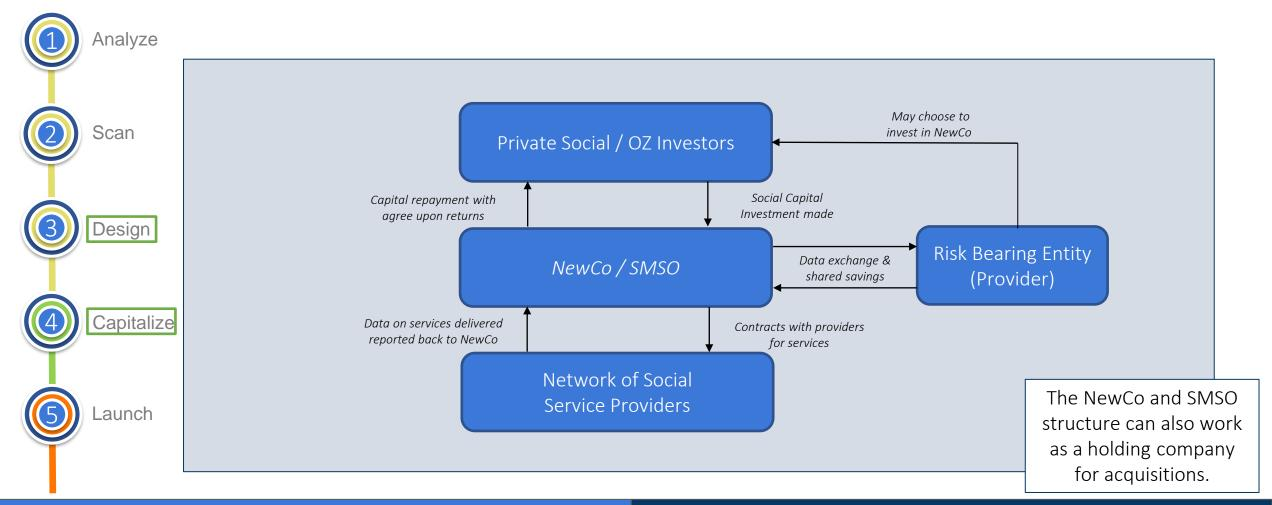


- 57% of households rents their homes
- Renters accounted for 75% of the home loss over the past three years
- Acute shortage of affordable housing disproportionately impact low-income families



### Newco Framework

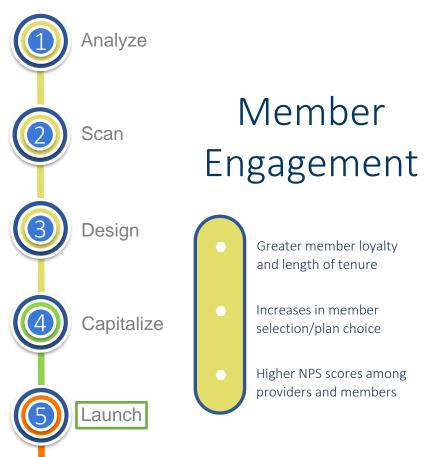
When we uncover an investable opportunity, NP structures partnerships with our clients as a NewCo. Sometimes this NewCo will take on non-benefitted as well as related benefitted services. When this occurs, we design a social management services organization (or SMSO).





### Launch and Measure Success

Data drives the design of interventions that are hyper-focused on target populations that is then rigorously evaluated using both academic and industry-leading methods across three high-impact areas — member engagement, health outcomes and financial return.



# Health Outcomes



# Financial Return

- Revenue optimization, more risk pool payments
  - Fewer liquidated damages and less reliance on EDs
  - Higher scoring RFP responses from social innovation



## Thank You!



## Nightingale Partners Team

### **JOHN GORMAN**

#### **Chairman and Founder**

Founder and Chairman of Gorman Health Group and former Clinton appointee to the Health Care Financing Administration. Serial health care entrepreneur with 12+ successful ventures. Active investor and innovator.



### PAMME LYONS-TAYLOR, PHD

#### **Chief Innovation Officer**

VP Community Impact WellCare, Exec. Dir. WellCare Foundation. Former SDoH executive at UnitedHealthcare and LACare. PhDs in Psychology and Public Health.





#### JORDAN BUXTON-PUNCH

### **SVP Investment Strategy**

Associate at Cyprium Investment partners with \$500M AUM. Portfolio manager Grief & Co. with \$650M AUM. VP at Growth Opportunity Partners. M&A analyst at Wells Fargo.



### **GABRIEL HITCHCOCK**

### **Chief of Staff & VP Comms**

Serial health care entrepreneur and life scientist. Repeat COO and advisor for new ventures. Former marketing administrator, BioInformatics LLC.